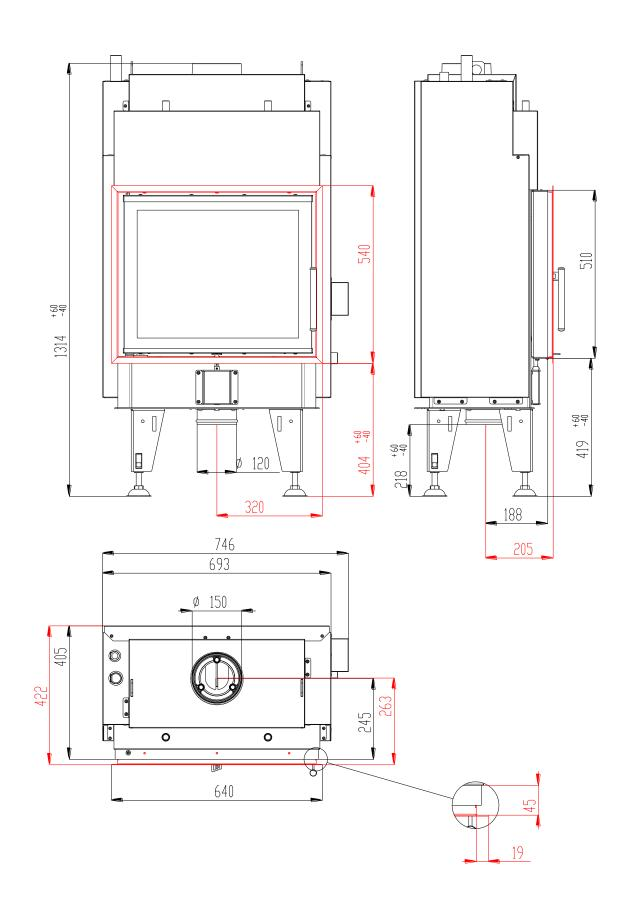
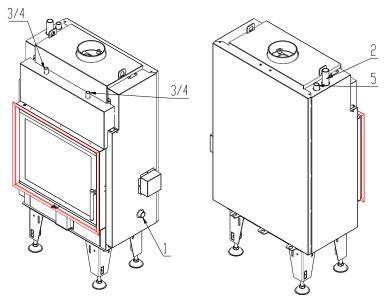
HOT WATER FIREPLACE INSERT BEF AQUALITE 6 IN ACCORDANCE WITH EN 13 229



HOT WATER FIREPLACE INSERT BEF AQUALITE 6 IN ACCORDANCE WITH EN 13 229

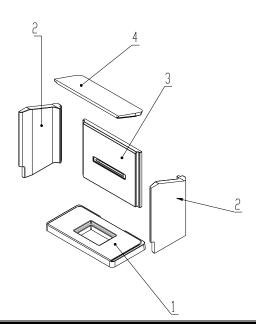
Technical data:

		Closed firebox
Nominal heat output	kW	8
Efficiency	%	86,7
Output into water	kW	6,42
Volume flow of combustion products	g/s	6,5
Flue-gas temperature	°C	178
Min. feed pressure at nominal heat output	Pa	11
Fuel		wood (beech logs)
Fuel consumption per hour	kg/h	2,2
CO emission in burnt gas (in relation to 13% O2)	%	0,084
Dust in flue-gas (in relation to 13% O2)	mg/Nm ³	18
Smoke flue diameter	mm	150
Weight	kg	·



- 1 Cold water input into water exchanger (reverse), external thread 1"
- 2 Warm water output from water exchanger (rising pipe), external thread 1"
- 3 Cold water input for coolant loop, external thread 1/2"
- 4 Warm water output from coolant loop, external thread 1/2"
- 5 Thermic security sensor, internal thread 1/2"

Set of carcon firebox:



List of spare parts:

- 1. Bottom
- 2. Side piece
- 3. Back
- 4. Deflector
- 5. Cast iron grate
- 6. Ashtray

For details see Installation and Service Instructions.