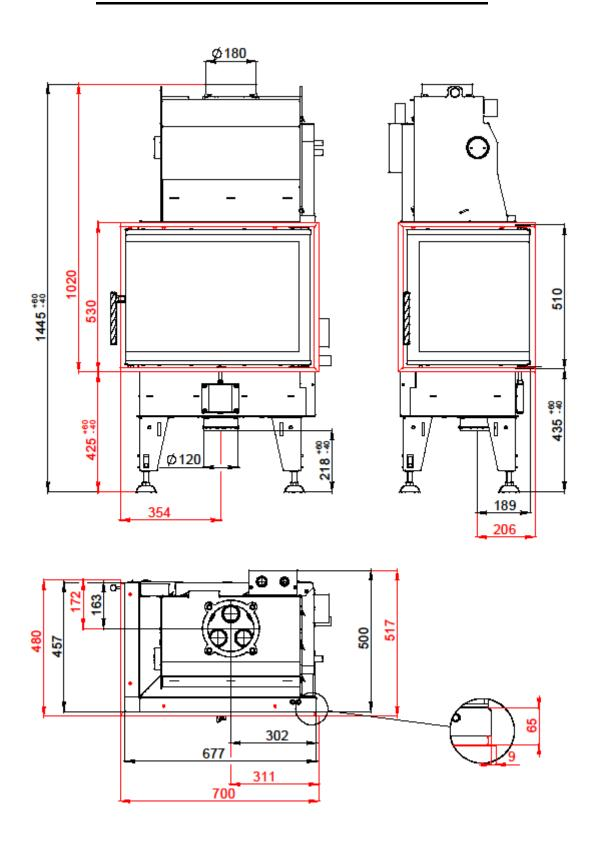
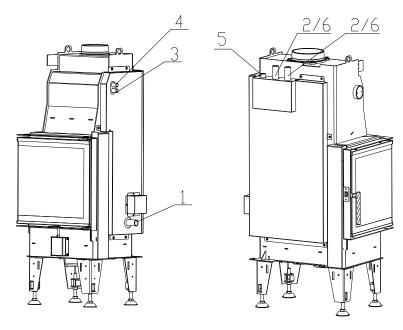
HOT WATER FIREPLACE INSERT BEF AQUATIC WH 80 CL IN ACCORDANCE WITH EN 13 229



HOT WATER FIREPLACE INSERT BEF AQUATIC WH 80 CL IN ACCORDANCE WITH EN 13 229

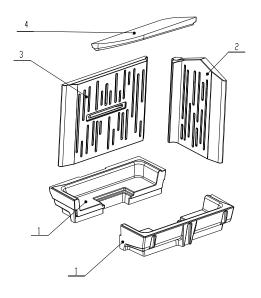
Technical data:

		Closed firebox
Nominal heat output	kW	14,5
Efficiency	%	84
Output into water	kW	7,5
Volume flow of combustion products	g/s	13,2
Flue-gas temperature	°C	191
Min. feed pressure at nominal heat output	Pa	12
Fuel		wood (beech logs)
Fuel consumption per hour	kg/h	4
CO emission in burnt gas (in relation to 13% O2)	%	0,0441
Dust in flue-gas (in relation to 13% O2)	mg/Nm ³	22
Smoke flue diameter	mm	180
Weight	kg	222



- 1 Cold water input into water exchanger (reverse), external thread 1"
- 2 Warm water output from water exchanger (rising pipe), external thread 1"
- 3 Cold water input for coolant loop, external thread 1/2"
- 4 Warm water output from coolant loop, external thread 1/2"
- 5 Input for bleed valve, internal thread 1/2"
- 6 Thermic security sensor, internal thread 1"

Set of carcon firebox:



List of spare parts:

- 1. Bottom
- 2. Side piece
- 3. Back
- 4. Deflector
- 5. Cast iron grate
- 6. Ashtray

For details see Installation and Service Instructions.