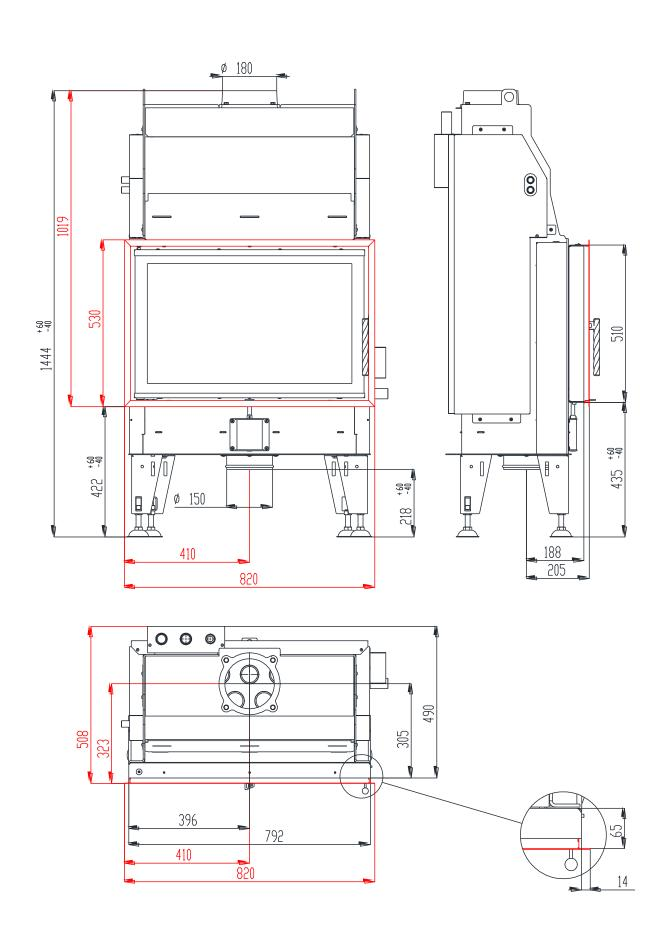
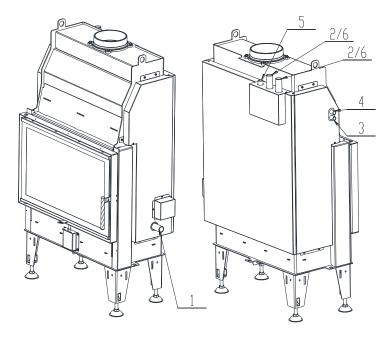
HOT WATER FIREPLACE INSERT BEF AQUATIC WH 85 IN ACCORDANCE WITH EN 13 229



HOT WATER FIREPLACE INSERT BEF AQUATIC WH 85 IN ACCORDANCE WITH EN 13 229

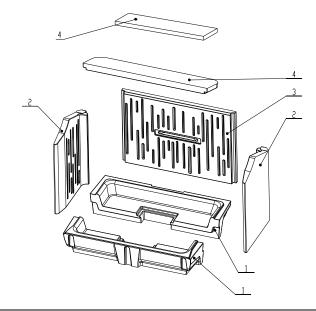
Technical data:

| | | Closed firebox |
|--|--------------------|-------------------|
| Nominal heat output | kW | 22,5 |
| Efficiency | % | 80 |
| Output into water | kW | 16 |
| Volume flow of combustion products | g/s | 20 |
| Flue-gas temperature | °C | 250 |
| Min. feed pressure at nominal heat output | Pa | 12 |
| Fuel | | wood (beech logs) |
| Fuel consumption per hour | kg/h | 6,6 |
| CO emission in burnt gas (in relation to 13% O2) | % | 0,0835 |
| Dust in flue-gas (in relation to 13% O2) | mg/Nm ³ | 25 |
| Smoke flue diameter | mm | 180 |
| Weight | kg | 281 |



- 1 Cold water input into water exchanger (reverse), external thread 1"
- 2 Warm water output from water exchanger (rising pipe), external thread 1"
- 3-Cold water input for coolant loop , external thread 1/2"
- 4 Warm water output from coolant loop, external thread 1/2"
- 5 Input for bleed valve, internal thread 1/2"
- 6 Thermic security sensor, internal thread 1"

Set of carcon firebox:



List of spare parts:

- 1. Bottom
- 2. Side piece
- 3. Back
- 4. Deflector
- 5. Cast iron grate
- 6. Ashtray

For details see Installation and Service Instructions.